

ANNUAL RESULTS FOR THE YEAR ENDED 31 AUGUST 2020

CLICKS GROUP

PRESENTATION OUTLINE

- Review of the year
- Financial results
- Trading performance
- Strategy & outlook
- Questions



010100

VIKESH RAMSUNDER

CO DIE CO

-

organic cocci

00

- Strong and resilient performance in a global humanitarian crisis and deepening local economic recession
 - Diluted headline earnings per share up 13.7%
 - Declared dividend of 450 cents per share
- Impact of Covid-19 on trading
 - Structural shift in shopping with boost to healthcare, hygiene and homeware categories, but lower pharmacy and cosmetics sales
 - Significant move to online shopping investment in platform rewarded
 - Customers choosing convenience over destination locations

- Focus on protecting staff and customers
- Thank our people for their dedication and commitment in a significantly disrupted and stressful working environment
- Cash preservation a priority throughout the crisis
 - Took immediate measures to reduce cost base
 - Deferred interim dividend to ensure balance sheet flexibility
 - Sustained strong cash generation
 - Continued investment in new stores, pharmacies, supply chain and IT

FINANCIAL RESULTS

Dove

D

MICHAEL FLEMING

John

R7985

ER THERE

R56³⁹

POND'S

MINERALCLAN

Pure LETOX

R8999

CHERRY OF MILLIN

POND'S

DETOR

MINERAL CLA

John

0210

great

Value every day John Johnson

Johnson

R5695

POND'S

R89

PONDS

Vaselin

Johnous

Johnionis Johnionis

3.

BEAUTY

Johnson's christon'

3.

3102

FINANCIAL HIGHLIGHTS

- Group turnover up 9.6%
 - Health & Beauty turnover up 8.4%
 - UPD reported turnover up **11.2%**
- Operating margin up from 8.0% to 8.1%
- Diluted HEPS up 13.7% to 754.3 cps
- Cash balance of R2.2 billion at year end
- R1.5bn returned to shareholders
- Return on equity up from 37.0% to 37.8%
- Dividend of 450 cps at 60% payout ratio

TURNOVER

R'm	2020	2019	% change	% same stores growth	% inflation
Retail	24 785	23 105	7.3	3.4	2.2
Health & Beauty			8.4		
Musica			(30.2)		
Distribution	15 474	13 909	11.2		2.5
Intragroup turnover	(5 895)	(5 662)	4.1		
Total group	34 364	31 352	9.6		2.4

- Impact of lockdown on Musica, The Body Shop and Claire's stores, and on certain categories in Clicks
- UPD benefited from new wholesale contracts

TOTAL INCOME

	2020 R′m	2019 R'm	% change	2020 % margin	2019 % margin
Retail	8 248	7 692	7.2	33.3	33.3
Distribution	1 318	1 137	15.9	8.5	8.2
Intragroup	(191)	(178)			
Total group	9 375	8 651	8.4	27.3	27.6

- Retail margin maintained
- UPD benefited from new contracts and higher SEP increase (4.53% in February 2020 vs 3.78% in March 2019)

OPERATING EXPENDITURE - RETAIL

R'm	2020	2019*	% change
Depreciation – PP&E	374	330	13.0
Depreciation – ROU asset	717	636	12.7
Occupancy costs	184	189	(2.8)
Employment costs	3 208	3 072	4.4
Other operating costs	1 505	1 398	7.7
Total retail costs	5 988	5 625	6.5
% of turnover	24.2%	24.3%	
Finance costs – lease liability	214	215	(0.7)

- Covid-19 impact: R36m additional costs offset by lower overtime payments, government support and rental reductions
- Comparable retail costs contained to 3.8%
- * Restated for IFRS 16

OPERATING EXPENDITURE - DISTRIBUTION

R'm	2020	2019*	% change
Depreciation – PP&E	36	38	(4.7)
Depreciation – ROU asset	4	-	
Occupancy costs	3	4	(21.1)
Employment costs	289	270	7.0
Other operating costs	472	370	27.5
Total distribution costs	804	682	17.9

- Impact of costs related to new wholesale and bulk distribution clients
- Costs of R8m to comply with Covid-19 regulations and to protect staff

OPERATING PROFIT

	2020 R'm	2019* R'm	% change	2020 % margin	2019* % margin
Retail	2 260	2 066	9.4	9.1	8.9
Distribution	513	454	13.0	3.3	3.3
Intragroup	(6)	(14)			
Total group	2 767	2 506	10.4	8.1	8.0

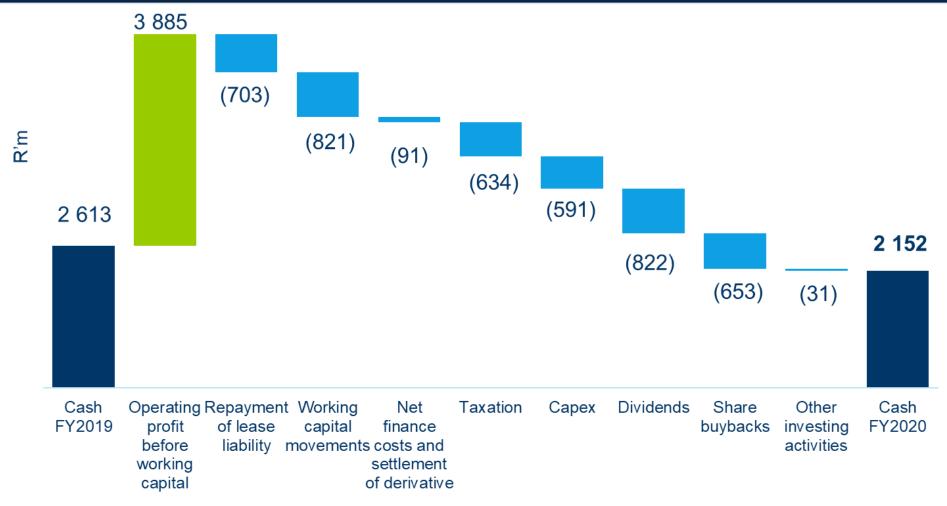
- Well managed margin in Retail despite tough trading environment and Covid-19 impacts
- UPD maintained margin above medium-term target

INVENTORY

	Days in stock		Inventory (R'm)		<u>(m)</u>
	2020	2019	2020	2019	% change
Retail	71	72	3 435	3 255	5.5
Distribution	38	41	1 573	1 536	2.4
Intragroup inventory			(87)	(81)	
Total group	66	70	4 921	4 710	4.5

Stock levels well managed – clearance sale earlier than usual in Retail

CASH MANAGEMENT



- Accounts payable only settled after year end in 2019
- R1.1 bn final dividend to be paid in January

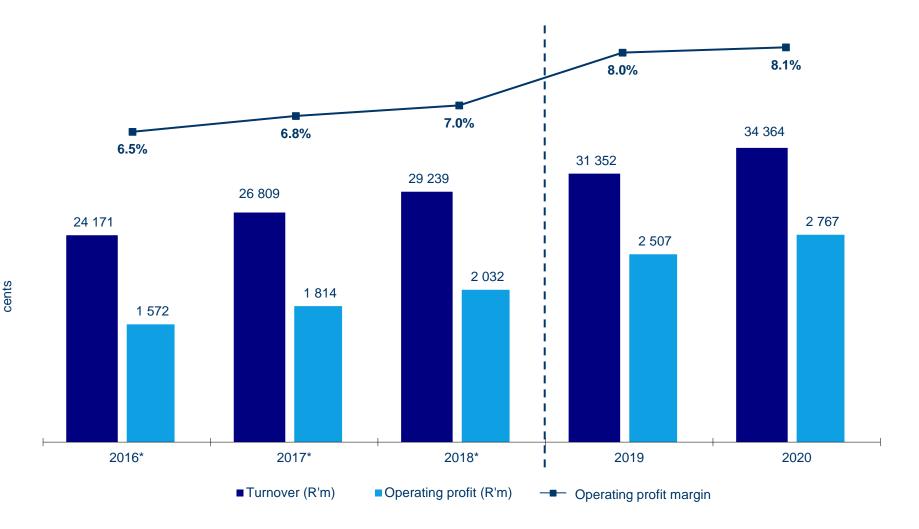
CAPITAL EXPENDITURE

- R745m capex planned for FY2021, including R67m carried forward from FY2020
 - R317m on stores, including:
 - 25 30 new Clicks stores and 30 35 new pharmacies
 - 45 store refurbishments
 - R428m on infrastructure, including:
 - R49m on UPD IT and warehouse equipment
 - R379m on retail systems and infrastructure
- Approximately R670m and R630m capex expected for FY2022 and FY2023

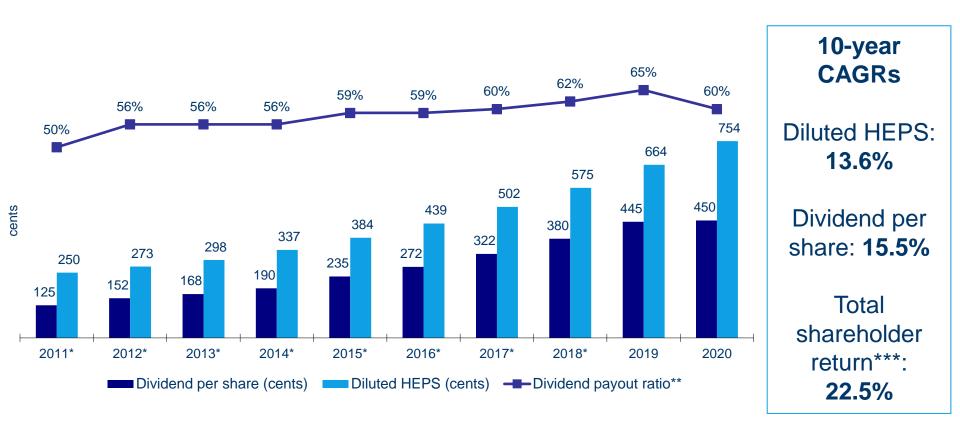
MEDIUM-TERM FINANCIAL TARGETS

	Achieved in FY2020	Medium-term target
ROE (%)	37.8	40 – 50
ROIC (%)	25.1	20 – 30
ROA (%)	12.4	11 – 15
Net working capital days	37	30 – 35
Group operating margin (%)	8.1	7.5 – 8.5
Retail	9.1	8.5 – 9.5
Distribution	3.3	2.5 – 3.0
Dividend payout ratio (%)	60	60 – 65

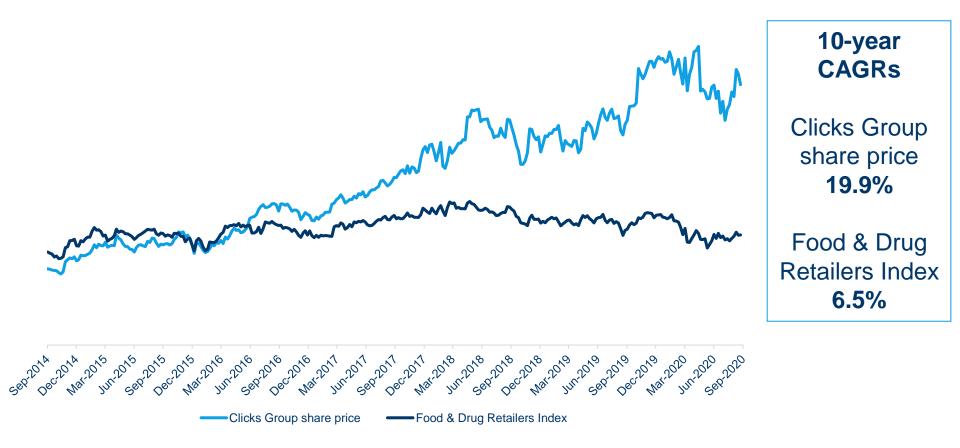
GROWTH IN TURNOVER, PROFIT AND MARGIN



SUSTAINED FINANCIAL PERFORMANCE



CREATING SHAREHOLDER VALUE



TRADING PERFORMANCE

ntialstials

tonics

8

ener

VIKESH RAMSUNDER

MCLICKS ()

HEALTH & BEAUTY SALES PERFORMANCE

	% change	% contribution
Pharmacy	3.2	29.0
Front shop health	19.7	26.0
Beauty and personal care	4.7	29.0
General merchandise	8.8	16.0
Total turnover	8.4	100.0

- Comparable stores turnover growth of 4.1%
 - Inflation 2.0%
 - Volume growth of 2.1%

MARKET SHARES



%	Aug 2020	Aug 2019
Health		
Retail pharmacy*	23.8	24.1
Front shop health**	32.2	31.4
Baby**	19.7	17.0
Beauty		
Skincare**	39.2	37.6
Haircare**	30.3	29.6
Personal care**	18.2	18.0
General merchandise		
Small electrical appliances***	19.2	16.4

* Per IQVIA (Private Retail Pharmacy S1-6) (restated) ** Per AC Nielsen (restated) *** Per GfK

CLICKS GROUP ANNUAL RESULTS 2020 22

CLICKS GROUP ANNUAL RESULTS 2020 23

PERFORMANCE AND STRATEGY

Maintaining value

- Price competitive with all national retailers
- Promotional sales +14.7% to 40.2% of turnover
- R504 million cashback paid to ClubCard members
- In pharmacy, generics +7.8% to 56% of sales and 68% of volume

Clicks price index* vs:	
Retailer A	98.4%
Retailer B	95.6%
Retailer C	95.6%
Retailer D	100.0%

* Excluding 3 for 2 promotions





CLICKS GROUP ANNUAL RESULTS 2020 24

PERFORMANCE AND STRATEGY

- Differentiating our product offer
 - Expanding higher tier Clicks Expert private label range to more categories
 - Private label up from 22% to 23% of sales (front shop 29.2%, pharmacy 8.6%)
 - GNC sales +18.9%
 - The Body Shop sales in Clicks +9.7% despite restrictions, but standalone stores -15.6% due to lockdown closure
 - Launch of My Earth eco-friendly range







PERFORMANCE AND STRATEGY

- Engaging customers through personalisation
 - 8.6m active ClubCard members, 78.2% of sales
 - Voted best loyalty programme¹
 - Coolest health and beauty brand²
 - New partnerships with Engen and eBucks
 - Clicks app downloaded by 1.1m customers
 - Launched myClubCard personalised deals in March



🔊 🗶 LICKS 🛟

feel good pay less



PERFORMANCE AND STRATEGY


Extending convenience

- 743 Clicks stores with 585 pharmacies*
- 50% of population < 6km of a pharmacy</p>
- Online sales grew 191%, but still only 1% of front shop sales
- Lower frequency of visits offset by 10.8% higher basket value
- 980 000 medicine parcels dispensed on behalf of the Department of Health
- Expanding pharmacy delivery out of individual stores in SA from November

Format	Total
Convenience	549
Destination	194
Total	743

🔊 🗶 LICKS 🛟

feel good pay less

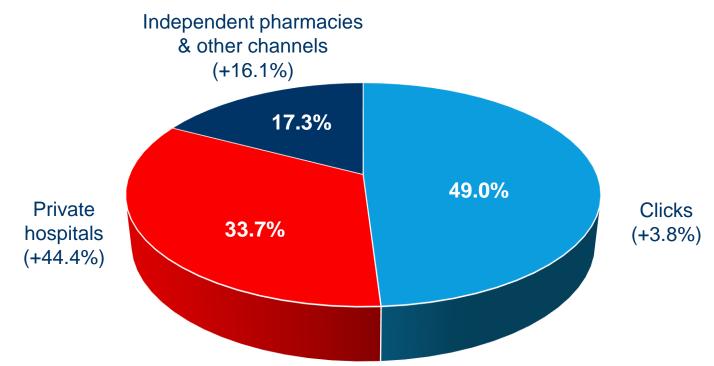






FINE WHOLESALE TURNOVER





- Wholesale turnover up 17.0%
 - Two new wholesale buying groups
 - Independent pharmacies benefited from lockdown shopping trends
- Wholesale market share up from 27.0% to 29.4%*
- * MAT per IQVIA



- Total managed turnover +11.7% to R23.6bn
 - Two new bulk distribution clients
- Generic medicines +16.3% (70% of volume)
- Impact of lack of cold and flu season and restriction in elective procedures at hospitals
- Strong growth in front shop products due to Covid-19
- Sold Kalahari Distributors in Botswana
- Commencing ERP implementation



COMMITMENT TO ESG & TRANSFORMATION

- Included in FTSE4Good Index for last four years
- Founding signatory of the SA Plastics Pact
- Workforce comprises 93% black and 64% female employees
- 56% black and 33% female representation on the board
- R140 million invested in employee training and development
- Recognised as Top Employer* in retail sector for 4th year
- 112 bursaries awarded to pharmacy students
- R19 million invested in socio-economic development projects aligned to the group's focus on health and well-being

STRATEGY & OUTLOOK

VIKESH RAMSUNDER

3

MICLICK

. .



GROUP STRATEGY

Retail focus is on delivering:



- Further opportunities to grow UPD
- Continued investment in supply chain, IT and people

OUTLOOK FOR FY2021

- Continued impact of Covid-19 into FY2021
- Protest action in 2nd week of September
- Proven ability to adapt to changing market dynamics
- Consumer environment will remain extremely constrained
- Expect to sustain volume growth
- Strategy and business model continue to be resilient
- IT and supply chain investments go live in H2
- Confident of the group's ability to continue delivering

THANK YOU

in

22 for

R4

SHEET FEET

1999 (1980)

DISCLAIMER

Clicks Group has acted in good faith and has made every reasonable effort to ensure the accuracy and completeness of the information contained in this presentation, including all information that may be defined as 'forward-looking statements' within the meaning of United States securities legislation.

Forward-looking statements may be identified by words such as 'believe', 'anticipate', 'expect', 'plan', 'estimate', 'intend', 'project', 'target', 'predict' and 'hope'.

Forward-looking statements are not statements of fact, but statements by the management of Clicks Group based on its current estimates, projections, expectations, beliefs and assumptions regarding the group's future performance.

No assurance can be given that forward-looking statements will prove to be correct and undue reliance should not be placed on such statements.

The risks and uncertainties inherent in the forward-looking statements contained in this presentation include, but are not limited to: changes to IFRS and the interpretations, applications and practices subject thereto as they apply to past, present and future periods; domestic business and market conditions; changes in the domestic regulatory and legislative environments; changes to domestic operational, social, economic and political risks; and the effects of both current and future litigation.

Clicks Group does not undertake to update any forward-looking statements contained in this presentation and does not assume responsibility for any loss or damage whatsoever and howsoever arising as a result of the reliance by any party thereon, including, but not limited to, loss of earnings, profits, or consequential loss or damage.